

#### **RGB+CCT LED Garden Light**

Model No.: FUTC06 / FUTC07

## Features

This product is made of a aluminium alloy covers with fashionable appearance, waterproof and dustproof, energy saving and environmental protecting, etc features. Widely used on park, apartment, gardens and street, etc.



RGB+CCT 16 Millions of colors to choose



Color temperature 2700~6500K



Dimmable Saturation control



2.4G RF wireless transmission technology



Signal transmitting & Modes synchronization



Remote control Control distance 30m



Smart phone APP control (2.4GHz gateway is needed)



Support third party voice control (2.4GHz gateway is needed)



Waterproof and dustproof grade IP65

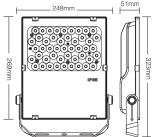


Beam angle 25° Illumination distance Greater than 15m

#### Parameters

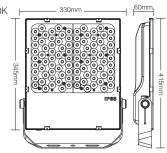
#### Model No.: FUTC06

Input Voltage: AC100~240V 50/60Hz Power: 50W Working Temperature: -20~60°C Color Temperature: 2700K~6500K Luminous Flux: 4000LM Light Efficiency: 80LM/W CRI: >80 PF: >0.9 Lifespan: 50000 hours Beam Angle: 25° Illumination Distance: >15m IP Rate: IP65 RF: 2.4GHz Control Distance: 30m Material: Aluminum Product Weight: 2.07kg



#### Model No.: FUTC07

Input Voltage: AC100~240V 50/60Hz Power: 100W Working Temperature: -20~60°C Color Temperature: 2700K~6500K Luminous Flux: 7500LM Light Efficiency: 75LM/W CRI: >80 PF: >0.9 Lifespan: 50000 hours Beam Angle: 25° Illumination Distance: >15m IP Rate: IP65 RF: 2.4GHz Control Distance: 30m Material: Aluminum Product Weight: 4.53kg

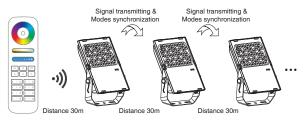


# Signal transmitting

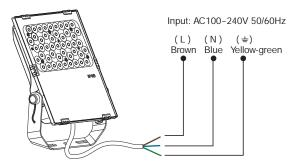
One lighting fixture can transmit the signals from the remote control to another lighting fixture within 30m, as long as there is a lighting fixture within 30m, the remote control distance can be limitless.

### Modes synchronization

Different lighting fixture can work synchronously when they are started at different times, controlled by the same remote, under same dynamic mode and within 30m distance.

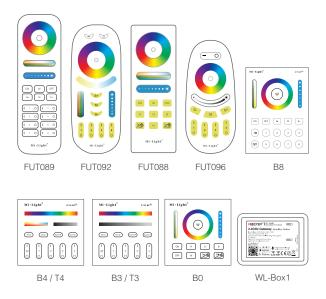


### **Connection Diagram**



# Link/Unlink

Compatible with these remote controls (Purchased separately)





Lighting can be working after linking with remote; for more details, pls read the remote instruction.

### **Dynamic Mode Sheet**

Number	Dynamic Mode	Brightness / Saturation / Speed
1	Mardi gras	
2	Automatic color change	
3	Sam	
4	Gemstone	
5	Twilight	
6	American	Adjustable
7	Fat tuesday	
8	Party	
9	Slow color splash	

### Attention

- 1. When install the lighting fixtures, pls switch off the power to make sure the safty.
- Please check whether the input voltage supply is in accordance with the lighting fixtures, and please check the connection of both the cathode and anode.
- 3. The working power is high voltage alternating current, so it must be far away from people and must with ground connection.
- 4. As the power is large, user must choose suitable power cable when connecting.
- 5. Non-professional user cannot dismantle the lighting fixtures directly, otherwise, it may cause fire and electric shock.
- 6. Please do not use lighting fixtures around the mental area and high magnetic field, otherwise, it will badly affect the control distance.
- 7. The lighting fixtures will be heating on working, pls do not cover the lighting housing.

